

Tournament results

European Youth Cup Teams

Schiedam – The Netherlands 2003





Schiedam -- The Netherlands



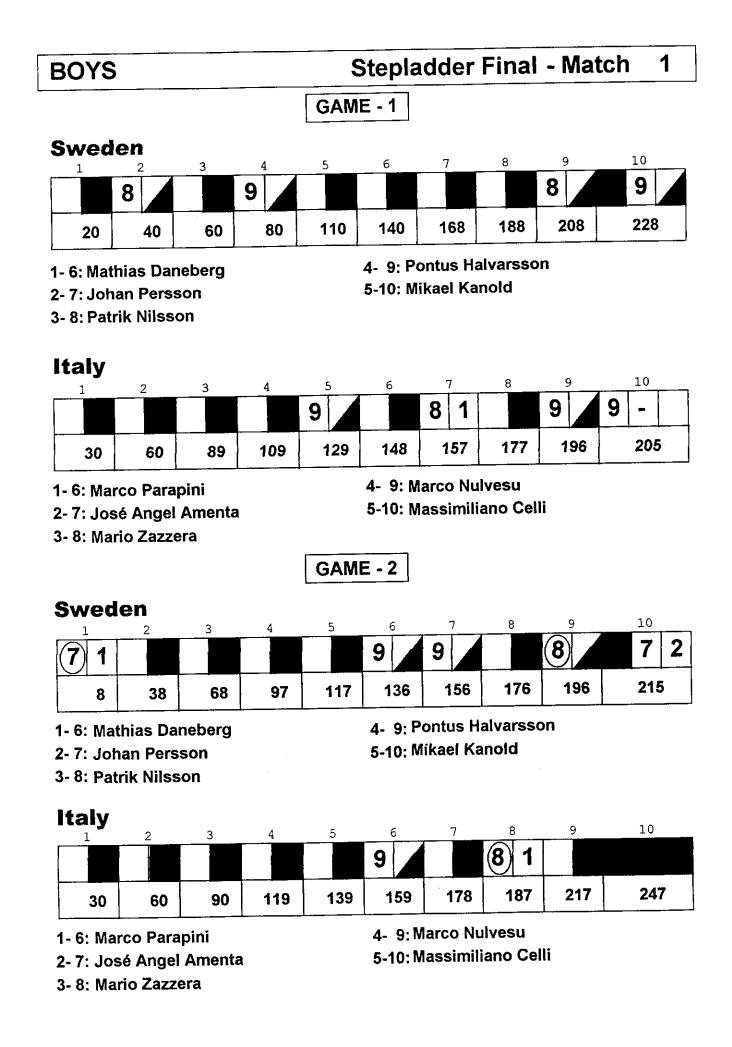
FINAL RESULT

BOYS

- 1. ITALY
- 2. DENMARK
- 3. SWEDEN

GIRLS

- 1. SWEDEN
- 2. ENGLAND
- 3. NETHERLANDS

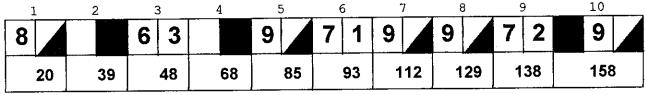


BOYS

Stepladder Final - Match 2

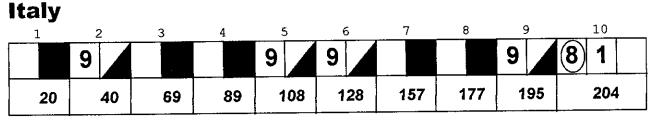
GAME - 1

Denmark

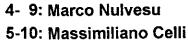


- 1-6: Lars Persson
- 2-7: Jesper Vilhelmsen
- 3-8: Jacob Hansen

4- 9: Morten Sie 5-10: Bo W. Pedersen



- 1- 6: Marco Parapini
- 2-7: José Angel Amenta
- 3-8: Mario Zazzera

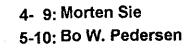


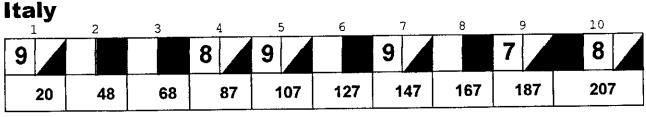
Denmark

						_	~	<u>^</u>	10
1	2	3	4	5	6	7	8		10
8	9		7		9 -		9	63	8 -
19	39	59	79	98	107	127	143	152	160

GAME - 2

- 1- 6: Lars Persson
- 2-7: Jesper Vilhelmsen
- 3-8: Jacob Hansen

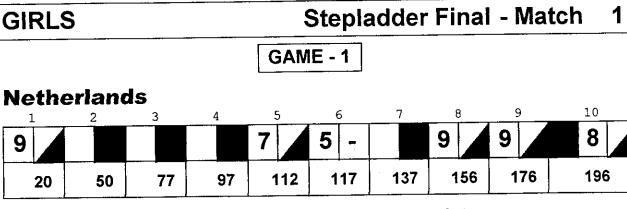




- 1- 6: Marco Parapini
- 2-7: José Angel Amenta
- 3-8: Mario Zazzera

4- 9: Marco Nulvesu

5-10: Massimiliano Celli




- 1-6: Ghislaine van der Tol
- 2-7: Wendy Kok
- 3-8: Marcella van de Pot

4- 9; Esther van Schouwen 5-10: Priscilla Maaswinkel

4-9: Carin Johansson

5-10: Nina Flack

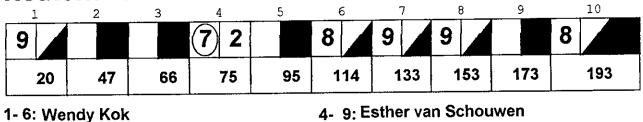




- 1-6: Pernilla Magnusson
- 2-7: Emma Nyborg
- 3-8: Martina Håkansson



Netherlands



- 1-6: Wendy Kok
- 2-7: Nicole Sanders
- 3-8: Marcella van de Pot

Sweden

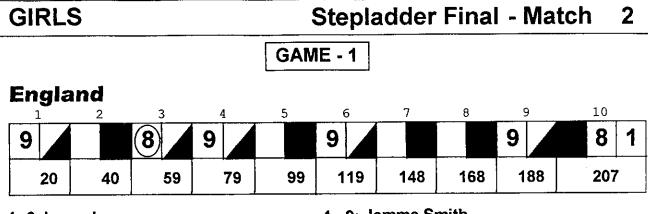
1	2	3	4	5	6	7	8	9	10
9			8 1			8 -		8 -	8 1
20	4	3 67	76	104	122	130	148	156	165

- 1-6: Pernilla Magnusson
- 2-7: Emma Nyborg
- 3-8: Martina Håkansson

4- 9: Carin Johansson

5-10: Priscilla Maaswinkel

5-10: Nina Flack

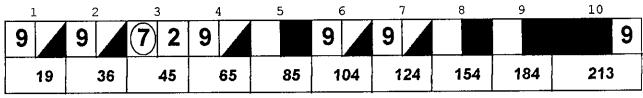


- 1- 6: Laura Ivory
- 2-7: Holly Towersey



4- 9: Jemma Smith5-10: Stephanie Cairns

Sweden



- 1-6: Pernilla Magnusson
- 2-7: Martina Håkansson
- 3-8: Emma Nyborg



England

1	2	3	4	5	6	7	8	9	10
01	8 1		Q	8 -	a _		a		9
	ΟΙ		9 -	\mathbf{U} -	3 -		5		
9	18	37	46	54	63	83	103	132	152
9	10	37	40	54	03			152	

GAME - 2

- 1-6: Laura Ivory
- 2-7: Holly Towersey
- 3-8: Jo Allsebrook



Sweden

1	2	3	4	5	6	7	8	9	10
	8	9			8				7
20	39	59	87	107	127	157	187	214	234

1-6: Pernilla Magnusson

- 2-7: Martina Håkansson
- 3-8: Emma Nyborg

4- 9: Carin Johansson 5-10: Nina Flack

ROUND 1



0

6 -

MATCH	1		Game-1	Game-2	Total	Р	oints	;
Russia		- Poland	196 - 191	154 - 180	350 - 371	2	-	4
Israel		- Italy	170 - 183	180 - 186	350 - 369	0	-	6
		- Sweden	187 - 214	156 - 194	343 - 408	0	-	6
Hungary Denmark		- France	173 - 184	145 - 191	318 - 375	0	-	6
Belgium		- Wales	186 - 159	180 - 169	366 - 328	6	-	0
England		- Netherlands	166 - 192	168 - 159	334 - 351	2	-	4
Germany		- Ukraine	174 - 155	136 - 191	310 - 346	2	-	4
МАТСН	2		Come d	Game-2	Total	р	oints	
	-		Game-1		337 - 365	2	-	4
France		- Hungary	148 - 201	189 - 164	412 - 291	6	-	0
Denmark		- Wales	201 - 140	211 - 151	303 - 435	0	-	6
Poland		- England	160 - 211	143 - 224 191 - 138	303 - 433	6	-	0
Israel		- Russia	199 - 173	153 - 174	323 - 377	0	-	6
Ukraine		- italy	170 - 203	168 - 165	354 - 318	6	_	õ
Sweden		- Germany	186 - 153	204 - 232	386 - 382	4	-	2
Belgium		- Netherlands	182 - 150	204 - 232	300 - 302	-		L
MATCH	3		Game-1	Game-2	Total	F	Point	5
Denmark		- Sweden	180 - 180	169 - 14 6	349 - 326	5	-	1
France		- Belgium	156 - 179	212 - 146	368 - 325	4	-	2
Russia		- Netherlands	147 - 169	133 - 179	280 - 348	0	-	6
Italy		- Poland	204 - 183	227 - 196	431 - 379	6	•	0
Germany		- Israel	154 - 233	173 - 197	327 - 430	0	•	6
Hungary		- Ukraine	117 - 168	127 - 170	244 - 338	0	-	6
England		- Wales	148 - 169	172 - 136	320 - 305	4	-	2
MATCH	4		Game-1	Game-2	Total	F	Point	S
Netherlands		- Italy	226 - 235	164 - 182	390 - 417	0	-	6
Germany		- Poland	194 - 206	136 - 216	330 - 422	0	-	6
Ukraine		- Denmark	175 - 180	225 - 219	400 - 399	4	-	2
Belgium		- Sweden	201 - 214	179 - 198	380 - 412	0	-	6
France		- England	166 - 181	222 - 188	388 - 369	4	-	2
Wales		- Russia	177 - 154	144 - 138	321 - 292	6	-	0
Israel		- Hungary	214 - 187	182 - 150	396 - 337	6	-	0
MATCH	5		0	Game-2	Total		Point	te
	v		Game-1		351 - 356	2		4
Poland		- Belgium	166 - 211	185 - 145	340 - 361	2	-	4
Russia		- Ukraine	156 - 132	184 - 229	374 - 371	4	-	2
France		- Germany	162 - 165	212 - 206	258 - 284	2		4
Wales		- Hungary	137 - 132	121 - 152 200 - 183	258 - 284 367 - 394	2		4
Netherlands		- Denmark	167 - 211 120 - 177		306 - 382	2		6
Israel		- England	129 - 177	177 - 205 171 - 170	388 - 362	0 A	-	0

European Youth Cup Teams 2003 - Schiedam - The Netherlands Organized by the Netherlands Bowling Federation

- Sweden

Italy

217 - 192

171 - 170

388 - 362

Schiedam -- The Netherlands

ROUND 1

МАТСН	6		Game-1	Game-2	Total	Points
		- Wales	185 - 123	165 - 174	350 - 297	4 - 2
Germany		- Netherlands	145 - 187	110 - 215	255 - 402	0 - 6
Hungary		- Israel	173 - 191	202 - 199	375 - 390	2 - 4
Belgium		- Denmark	197 - 244	157 - 194	354 - 438	0 - 6
Poland		- Sweden	171 - 180	212 - 193	383 - 373	4 - 2
Russia		- France	214 - 203	168 - 171	382 - 374	4 - 2
Italy		- England	135 - 191	223 - 188	358 - 379	2 - 4
Ukraine				120 100		
MATCH	7		Game-1	Game-2	Total	Points
Sweden		- France	185 - 178	238 - 179	423 - 357	6 - 0
Belgium		- Denmark	209 - 199	187 - 234	396 - 433	2 - 4
italy		- Wales	178 - 139	159 - 133	337 - 272	6 - 0
Russia		- England	160 - 174	174 - 162	334 - 336	2 - 4
Israel		- Ukraine	122 - 144	198 - 168	320 - 312	4 - 2
Germany		- Hungary	200 - 118	154 - 192	354 - 310	4 - 2
Netherlands		- Poland	196 - 146	167 - 155	363 - 301	6 - 0
МАТСН	8		6	Game-2	Total	Points
	U		Game-1		341 - 318	6 - 0
Hungary		- Russia	173 - 166	168 - 152	335 - 347	0 - 6
Wales		- Sweden	163 - 172	172 - 175	346 - 367	2 - 4
Israel		- France	178 - 160	168 - 207	395 - 335	4 - 2
Netherlands		- Germany	166 - 177	229 - 158	395 - 335 376 - 358	4 - 2
England		- Belgium	167 - 191	209 - 167		
Ukraine		- Poland	221 - 190	171 - 185	392 - 375	
Denmark		- Italy	192 - 190	215 - 194	407 - 384	6 - 0
MATCH	9		Game-1	Game-2	Total	Points
Israel		- Netherlands	215 - 203	184 - 175	399 - 378	6 - 0
England		- Germany	247 - 192	174 - 176	421 - 368	4 - 2
Denmark		- Russia	186 - 154	227 - 178	413 - 332	6 - 0
Sweden		- Ukraine	181 - 184	211 - 163	392 - 347	4 - 2
Hungary		- Poland	141 - 182	144 - 147	285 - 329	0 - 6
Belgium		- Italy	220 - 214	162 - 210	382 - 424	2 - 4
Wales		- France	147 - 189	160 - 185	307 - 374	0 - 6
МАТСН	10			0	₹-4-1	Points
	10		Game-1	Game-2	Total	
Italy		- England	170 - 205	198 - 197	368 - 402	2 - 4
Ukraine		- France	173 - 182	150 - 186	323 - 368	0 - 6
Sweden		- Poland	218 - 186	179 - 178	397 - 364	6 - 0
Hungary		- Belgium	174 - 165	177 - 201	351 - 366	2 - 4
Wales		- Netherlands	174 - 213	147 - 175	321 - 388	0 - 6
Denmark		- Israel	191 - 183	243 - 171	434 - 354	6 - 0
Russia		- Germany	186 - 170	160 - 124	346 - 294	6 - 0

BOYS

Schiedam -- The Netherlands

ROUND

1



Netherlands

France

- Sweden

- Russia



393 - 388

355 - 308

162 - 187

206 - 144

- 2

-2

4

4

MATCH	11		Game-1	Game-2	Total	F	Points	s
Belgium		- Ukraine	236 - 200	201 - 179	437 - 379	6	-	0
Italy		- Russia	167 - 154	181 - 190	348 - 344	4	-	2
England		- Hungary	192 - 165	179 - 232	371 - 397	2	-	4
France		- Netherlands	171 - 165	215 - 212	386 - 377	6	-	0
Denmark		- Germany	150 - 204	203 - 166	353 - 370	2	-	4
Poland		- Wales	139 - 164	199 - 146	338 - 310	4	-	2
Sweden		- Israel	188 - 168	221 - 154	409 - 322	6	-	0
МАТСН	12		Game-1	Game-2	Total	F	Point	s
Wales		- Israel	171 - 154	158 - 170	329 - 324	4	-	2
Sweden		- England	155 - 179	233 - 208	388 - 387	4	-	2
Netherlands		- Ukraine	171 - 156	181 - 194	352 - 350	4	-	2
Germany		- Italy	225 - 194	175 - 135	400 - 329	6	-	0
Poland		- France	164 - 169	196 - 203	360 - 372	0	-	6
Russia		- Belgium	161 - 183	113 - 232	274 - 415	0	-	6
Hungary		- Denmark	159 - 207	174 - 201	333 - 408	0	-	6
МАТСН	13		Game-1	Game-2	Total	I	Point	S
		Deemerk	146 - 214	209 - 177	355 - 391	2	-	4
England		- Denmark	161 - 186	165 - 161	326 - 347	2	-	4
Poland		- Israel	185 - 146	215 - 177	400 - 323	- 6		Ó
Germany		- Belgium	212 - 126	162 - 144	374 - 270	6	-	õ
Ukraine		- Wales	179 - 131	179 - 173	358 - 304	6	-	Ő
Italy		- Hungary	178 - 131	109 - 173	202 289		-	2

RESULT AFTER ROUND 1

231 - 201

149 - 164

	Country	Gms	Pinfall	Average	Points
1	Denmark	26	5149	198.03	57
2	Italy	26	4912	188.92	56
3	Sweden	26	4979	191.50	55
4	France	26	4795	184.42	54
5	England	26	4867	187.19	46
6	Netherlands	26	4886	187.92	44
7	Belgium	26	4865	187.11	40
	Israel	26	4674	179.76	40
9	Ukraine	26	4603	177.03	36
10	Germany	26	4527	174.11	32
11	Poland	26	4573	175.88	26
12	Hungary	26	4149	159.57	22
13	Russia	26	4212	162.00	20
14	Wales	26	3944	151.69	18

ROUND 2



MATCH 1

MATCH	1		Game-1	Game-2	Total	Points
Germany		- Belgium	173 - 185	161 - 173	334 - 358	0 - 6
England		- Poland	178 - 205	243 - 204	421 - 409	4 - 2
Russia		- Italy	155 - 185	203 - 180	358 - 365	2 - 4
Wales		- Ukraine	144 - 202	122 - 204	266 - 406	0 - 6
Netherlands		- Israel	235 - 209	212 - 149	447 - 358	6 - 0
France		- Denmark	155 - 162	168 - 209	323 - 371	0 - 6
Hungary		- Sweden	200 - 233	141 - 189	341 - 422	0 - 6
rungary		- Oneden	200 200			• •
MATCH	2		Game-1	Game-2	Total	Points
Ukraine		- Russia	184 - 170	165 - 157	349 - 327	6 - 0
Wales		- Israel	143 - 195	171 - 204	314 - 399	0 - 6
Belgium		- France	162 - 172	156 - 146	318 - 318	3 - 3
England		- Germany	213 - 157	190 - 182	403 - 339	6 ~ 0
Sweden		- Poland	178 - 215	194 - 170	372 - 385	2 - 4
Italy		- Hungary	161 - 153	188 - 161	349 - 314	6 - 0
Netherlands		- Denmark	200 - 203	179 - 185	379 - 388	0 - 6
Netterialius		- Dennark	200 200	170 100	010 000	•
MATCH	3		Game-1	Game-2	Total	Points
Wales		- Italy	140 - 203	103 - 150	243 - 353	0 - 6
Ukraine		- Netherlands	202 - 145	150 - 175	352 - 320	4 - 2
Germany		- Denmark	197 - 200	202 - 195	399 - 395	4 - 2
Poland		- Belgium	175 - 233	177 - 211	352 - 444	0 - 6
Hungary		- England	159 - 200	145 - 155	304 - 355	0 - 6
Russia		- Sweden	190 - 196	167 - 185	357 - 381	0 - 6
France		- Israel	188 - 174	206 - 183	394 - 357	6 - 0
Tance		151461		200 100		• •
MATCH	4		Game-1	Game-2	Total	Points
Denmark		- Poland	217 - 199	167 - 193	384 - 392	2 - 4
Hungary		- Belgium	161 - 186	168 - 190	329 - 376	0 - 6
Sweden		- Wales	188 - 139	204 - 146	392 - 285	6 - 0
Netherlands		- Italy	163 - 201	202 - 213	365 - 414	0 - 6
Ukraine		- France	168 - 180	182 - 160	350 - 340	4 - 2
Israel		- Germany	154 - 198	175 - 185	329 - 383	0 - 6
England		- Russia	199 - 145	181 - 170	380 - 315	6 - 0
МАТСН	5			_		
	J		Game-1	Game-2	Total	Points
Belgium		 Netherlands 	192 - 175	179 - 207	371 - 382	2 - 4
Germany		- Sweden	154 - 232	208 - 246	362 - 478	0 - 6
Ukraine		- Hungary	202 - 191	152 - 134	354 - 325	6 - 0
Israel		- Russia	213 - 172	168 - 162	381 - 334	6 - 0
Denmark		- Wales	192 - 168	205 - 113	397 - 281	6 - 0
England		- France	164 - 227	208 - 158	372 - 385	2 - 4
Poland		- Italy	219 - 169	214 - 146	433 - 315	6 - 0

Schiedam -- The Netherlands

ROUND 2

МАТСН	6		Game-1	Game-2	Total	P	oints	5
Hungary		- Israel	159 - 166	166 - 199	325 - 365	0	-	6
Russia		- Denmark	180 - 170	200 - 173	380 - 343	6	-	0
Netherlands		- England	181 - 189	193 - 169	374 - 358	4	-	2
Belgium		- Wales	229 - 148	207 - 149	436 - 297	6	-	0
Germany		- Italy	154 - 223	193 - 169	347 - 392	2	-	4
Poland		- Ukraine	169 - 138	135 - 180	304 - 318	2	-	4
Sweden		- France	214 - 144	177 - 176	391 - 320	6	-	0
МАТСН	7		Game-1	Game-2	Total	P	oints	5
Italy		- Ukraine	171 - 137	163 - 213	334 - 350	2	-	4
Netherlands		- Wales	199 - 142	195 - 200	394 - 342	4	-	2
Poland		- Israel	160 - 157	179 - 192	339 - 349	2	-	4
Germany		- France	177 - 191	232 - 167	409 - 358	4	-	2
England		- Sweden	189 - 213	197 - 169	386 - 382	4	-	2
Hungary		- Russia	142 - 159	156 - 168	298 - 327	0	-	6
Denmark		- Belgium	176 - 193	191 - 161	367 - 354	4	-	2
МАТСН	8		Game-1	Game-2	Total	р	oints	5
	Ŭ	-		167 - 192	321 - 354	0	-	6
Russia		- Germany	154 - 162	187 - 192	365 - 349	6	-	õ
Israel		~ Italy	183 - 173	202 - 234	361 - 390	2	-	4
England		- Ukraine	159 - 156		451 - 329	6	-	0
Denmark		- Hungary	203 - 168	248 - 161	451 - 32 9 327 - 387	0	-	6
France		- Netherlands	147 - 175	180 - 212		3	_	3
Sweden		- Belgium	205 - 201	200 - 204	405 - 405	2	-	4
Wales		- Poland	178 - 148	152 - 189	330 - 337	2	-	4
MATCH	9		Game-1	Game-2	Total	F	oint	s
England		- Denmark	223 - 162	221 - 197	444 - 359	6	-	0
France		- Hungary	186 - 175	200 - 170	386 - 345	6	-	0
Wales		- Germany	168 - 174	179 - 201	347 - 375	0	-	6
Italy		- Sweden	192 - 152	195 - 158	387 - 310	6	-	0
Russia		- Belgium	182 - 156	225 - 170	407 - 326	6	-	0
Netherlands		- Poland	154 - 179	184 - 201	338 - 380	0	-	6
Israel		- Ukraine	201 - 130	146 - 141	347 - 271	6	-	0
MATCH	10		Game-1	Game-2	Total	F	Point	s
		- France	158 - 236	189 - 178	347 - 414	2	-	4
Poland		- Ukraine	214 - 184	204 - 167	418 - 351	6	-	0
Sweden			220 - 238	145 - 137	365 - 375	2	-	4
Italy Duratio		- Belgium	167 - 211	146 - 154	313 - 365	0	-	6
Russia		- Netherlands	198 - 231	181 - 221	379 - 452	0	-	6
Israel		- Denmark	166 - 165	144 - 173	310 - 338	2	_	4
Wales		- England		149 - 156	357 - 314	4	-	2
Germany		- Hungary	208 - 158	145 - 150		7		d

BOYS

ROUND 2



MATCH 11

MATCH 11	Game-1	Game-2	Total	Points
Netherlands - Sweden	174 - 245	134 - 180	308 - 425	0 - 6
Poland - Germany	171 - 174	163 - 171	334 - 345	0 - 6
France - Russia	194 - 158	153 - 190	347 - 348	2 - 4
Ukraine - Denmark	199 - 175	157 - 178	356 - 353	4 - 2
Wales - Hungary	134 - 146	205 - 121	339 - 267	4 - 2
Belgium - Israel	164 - 160	184 - 177	348 - 337	6 - 0
Italy - England	170 - 159	186 - 195	356 - 354	4 - 2
MATCH 12	Game-1	Game-2	Total	Points
Israel - England	133 - 179	168 - 171	301 - 350	0 - 6

101001	England					
Italy	- France	148 - 173	235 - 167	383 - 340	4 - 2	
Denmark	- Sweden	213 - 154	170 - 202	383 - 356	4 - 2	
Hungary	- Poland	145 - 155	134 - 151	279 - 306	0 - 6	
Belgium	- Ukraine	153 - 161	236 - 203	389 - 364	4 - 2	
Germany	- Netherlands	178 - 193	170 - 203	348 - 396	0 - 6	
Russia	- Wales	194 - 148	184 - 130	378 - 278	6 - 0	

MATCH	13	Game-1	Game-2	Total	Points
France	- Wales	175 - 180	225 - 168	400 - 348	4 ~ 2
Belgium	- England	181 - 223	203 - 175	384 - 398	2 - 4
Hungary	- Netherlands	163 - 160	175 - 186	338 - 346	2 - 4
Sweden	- Israel	159 - 178	158 - 168	317 - 346	0 - 6
Poland	- Russia	186 - 180	161 - 172	347 - 352	2 - 4
Denmark	- Italy	193 - 159	173 - 173	366 - 332	5 - 1
Ukraine	- Germany	179 - 224	176 - 179	355 - 403	0 - 6

RESULT AFTER ROUND 2

	Country	Gms	Pinfall	Average	Points
1	Denmark	52	10158	195.34	106
2	Sweden	52	10028	192.84	106
3	Italy	52	9606	184.73	101
4	England	52	9787	188.21	100
5	Belgium	52	9749	187.48	90
6	France	52	9447	181.67	89
7	Netherlands	52	9687	186.28	86
8	Israel	52	9287	178.59	80
	Ukraine	52	9169	176.32	80
10	Germany	52	9282	178.50	76
11	Poland	52	9238	177.65	66
12	Russia	52	8729	167.86	54
13	Wales	52	7924	152.38	30
14	Hungary	52	8257	158.78	28

ROUND 1



MATCH 1

MATCH	1	Game-1	Game-2	Total	Points
Israel	- England	172 - 194	182 - 168	354 - 362	2 - 4
France	- Belgium	158 - 198	147 - 159	305 - 357	0 - 6
Sweden	- Netherlands	181 - 186	156 - 176	337 - 362	0 - 6
Germany	- Denmark	215 - 160	201 - 114	416 - 274	6 - 0

MATCH	2
-------	---

MATCH	2	Game-1	Game-2	Total	Points
Netherlands	- Denmark	180 - 199	183 - 208	363 - 407	0 - 6
Sweden	- Germany	162 - 190	199 - 189	361 - 379	2 - 4
England	- Belgium	187 - 135	159 - 168	346 - 303	4 - 2
Israel	- France	144 - 171	160 - 156	304 - 327	2 - 4

MATCH	3	Game-1	Game-2	Total	Points
Sweden	- Belgium	224 - 165	216 - 167	440 - 332	6 - 0
Israel	- Denmark	183 - 155	161 - 159	344 - 314	6 - 0
Germany	- France	188 - 178	202 - 165	390 - 343	6 - 0
England	- Netherlands	200 - 151	187 - 191	387 - 342	4 - 2

MATCH	4	Game-1	Game-2	Total	Points
France	- Netherlands	202 - 216	175 - 209	377 - 425	0 - 6
Germany	- England	201 - 172	187 - 188	388 - 360	4 - 2
Israel	- Sweden	174 - 168	180 - 153	354 - 321	6 - 0
Denmark	- Belgium	218 - 162	185 - 187	403 - 349	4 - 2

MATCH	5	Game-1	Game-2	Total	Points
Germany	- Israel	191 - 174	207 - 175	398 - 349	6 - 0
Belgium	- Netherlands	187 - 202	1 81 - 17 9	368 - 381	2 - 4
France	- Denmark	204 - 194	200 - 167	404 - 361	6 - 0
Sweden	- England	194 - 166	169 - 184	363 - 350	4 - 2

ROUND 1

GIRLS

MATCH	6	Game-1	Game-2	Total	Points
England	- France	214 - 191	181 - 199	395 - 390	4 - 2
Denmark	- Sweden	174 - 195	169 - 186	343 - 381	0 - 6
Belgium	- Israel	124 - 158	180 - 167	304 - 325	2 - 4
Netherlands	- Germany	203 - 163	186 - 210	389 - 373	4 - 2

MATCH 7		Game-1	Game-2	Total	Points
Netherlands - Denmark -	Germany Israel England Sweden	214 - 170 207 - 172 167 - 156 229 - 204	190 - 167 190 - 168 222 - 145 171 - 194	404 - 337 397 - 340 389 - 301 400 - 398	6 - 0 6 - 0 6 - 0 4 - 2

RESULT AFTER ROUND 1

	Country	Gms	Pinfall	Average	Points
1	Germany	14	2681	191.50	28
•	Netherlands	14	2659	189.92	28
3	Sweden	14	2601	185.78	20
v	England	14	2501	178.64	20
	Belgium	14	2417	172.64	20
	Israel	14	2370	169.28	20
7	France	14	2546	181.85	16
	Denmark	14	2491	177.92	16

ROUND 2



MATCH 1

MAICH	1	Game-1	Game-2	Total	Points
England	- Germany	185 - 138	165 - 182	350 - 320	4 - 2
Sweden	- Israel	190 - 195	201 - 213	391 - 408	0 - 6
Denmark	- Belgium	116 - 168	180 - 162	296 - 330	2 - 4
Netherlands	- France	149 - 167	156 - 170	305 - 337	0 - 6

MATCH 2

MAICH	2	Game-1	Game-2	Total	Points
Belgium	- France	146 - 151	128 - 170	274 - 321	0 - 6
Denmark	- Netherlands	179 - 168	200 - 191	379 - 359	6 - 0
Germany	- Israel	188 - 139	145 - 169	333 - 308	4 - 2
England	- Sweden	198 - 187	178 - 219	376 - 406	2 - 4

MATCH 3 Game-2 Total Points Game-1 214 - 156 409 - 315 6 - 0 Denmark - Israel 195 - 159 England - France 214 - 157 222 - 187 436 - 344 6 -0 192 - 174 345 - 369 2 4 Netherlands - Sweden 153 - 195 -2 Germany - Belgium 152 - 160 159 - 156 311 - 316 -4

MATCH	4	Game-1	Game-2	Total	Points
Sweden	- Belgium	203 - 199	169 - 169	372 - 368	5 - 1
Netherlands	- Germany	191 - 144	175 - 164	366 - 308	6 - 0
England	~ Denmark	164 - 153	173 - 183	337 - 336	4 - 2
France	- Israel	190 - 200	153 - 201	343 - 401	0 - 6

MATCH	5	Game-1	Game-2	Totai	Points
Netherlands	- England	182 - 192	181 - 223	363 - 415	0 - 6
Israel	- Belgium	135 - 226	202 - 184	337 - 410	2 - 4
Sweden	- France	159 - 171	192 - 157	351 - 328	4 - 2
Denmark	- Germany	173 - 233	170 - 159	343 - 392	2 - 4

Schiedam -- The Netherlands

ROUND 2

GIRLS

MATCH 6

MATCH 6 Game-1 Game-2	Total	Points
Germany - Sweden 185 - 171 192 - 212	377 - 383	2 - 4
France - Denmark 196 - 212 144 - 148	340 - 360	0 - 6
Israel - England 191 - 190 207 - 194	398 - 384	6 - 0
Belgium - Netherlands 164 - 223 221 - 192	385 - 415	2 - 4

MATCH 7 Game-2 Total Points Game-1 - 2 201 - 227 225 - 137 426 - 364 4 - Netherlands Israel 174 - 210 176 - 194 350 - 404 0 6 Belgium - England -2 - 4 205 - 191 136 - 166 341 - 357 - Germany France 6 - 0 - Denmark 175 - 155 188 - 179 363 - 334 Sweden

RESULT AFTER ROUND 2

	Country	Gms	Pinfall	Average	Points
1	England	28	5203	185.82	48
2	Sweden	28	5236	187.00	47
3	Germany	28	5079	181.39	46
	Israel	28	4963	177.25	46
5	Netherlands	28	5176	184.85	42
6	Denmark	28	4948	176.71	40
7	Belgium	28	4850	173.21	35
8	France	28	4900	175.00	32

ROUND 3



Total

Points

MATCH 1	MAT	ГСН	1
---------	-----	-----	---

MAICH	1	Game-1	Game-2	Total	Points
Denmark	- Belgium	180 - 159	198 - 178	378 - 337	6 - 0
England	- Netherlands	148 - 194	160 - 189	308 - 383	0 - 6
Israel	- Sweden	217 - 174	188 - 162	405 - 336	6 - 0
France	- Germany	197 - 225	174 - 207	371 - 432	0 - 6

Game-2

MA	TCH	2
		_

MATCH	2	Game-1	Game-2	Total	Points
Sweden	- Germany	166 - 195	164 - 180	330 - 375	0 - 6
Israel	- France	146 - 187	169 - 182	315 - 369	0 - 6
Belgium	- Netherlands	183 - 164	175 - 184	358 - 348	4 - 2
Denmark	- England	146 - 167	171 - 155	317 - 322	2 - 4

MATCH	3	Game-1	Game-2	Total	Points
Israel	- Netherlands	182 - 166	167 - 214	349 - 380	2 - 4
Denmark	- Germany	211 - 193	174 - 149	385 - 342	6 - 0
France	- England	188 - 172	145 - 177	333 - 349	2 - 4
Belgium	- Sweden	141 - 167	186 - 171	327 - 338	2 - 4

MATCH	4	Game-1	Game-2	Total	Points
England	- Sweden	183 - 181	189 - 223	372 - 404	2 - 4
France	- Belgium	181 - 194	211 - 212	392 - 406	0 - 6
Denmark	- Israel	170 - 194	163 - 175	333 - 369	0 - 6
Germany	- Netherlands	174 - 203	190 - 228	364 - 431	0 - 6

MATCH 5		Game-1	Game-2	Total	Points
France	- Denmark	156 - 157	151 - 204	307 - 361	$ \begin{array}{rrrrrrrrrrrrrrrrrrrrrrrrrrrrrrrrrrrr$
Netherlands	- Sweden	180 - 142	170 - 196	350 - 338	
England	- Germany	156 - 148	207 - 176	363 - 324	
Israel	- Belgium	182 - 175	174 - 190	356 - 365	

Schiedam -- The Netherlands

ROUND 3

GIRLS

MATCH	6	Game-1	Game-2	Total	Points		
Belgium	- England	146 - 179	161 - 175	307 - 354	0 - 6		
Germany	- Israel	185 - 181	194 - 147	379 - 328	6 - 0		
Netherlands	- Denmark	191 - 158	181 - 201	372 - 359	4 - 2		
Sweden	- France	190 - 150	141 - 145	331 - 295	4 - 2		

MATCH	7	Game-1	Game-2	Total	Points		
Netherlands	- France	176 - 147	211 - 183	387 - 330	6 - 0		
Sweden	- Denmark	154 - 148	193 - 181	347 - 329	6 - 0		
Germany	- Belgium	185 - 199	149 - 172	334 - 371	0 - 6		
England	- Israel	200 - 159	193 - 168	393 - 327	6 - 0		

RESULT AFTER ROUND 3

	Country	Gms	Pinfall	Average	Points
1	England	42	7664	182.47	76
2	Netherlands	42	7827	186.35	74
3	Sweden	42	7660	182.38	67
4	Germany	42	7629	181.64	64
5	Israel	42	7412	176.47	62
	Denmark	42	7410	176.42	62
7	Belgium	42	7321	174.30	57
8	France	42	7297	173.73	42



STATISTICS AFTER ROUND - 2 MATCH - 13

BOYS

				strikes		doub	le stri	kes	spares		open		splits		lost	calc.
			frames	#	%	Poss.	#	%	#	%	#	%	#	%	pins	avg.
1	DEN - 3	Bo W. Pedersen	129	77	59.68	73	47	64.38	36	69.23	16	30.76	7	5.42	117	214.96
2	DEN -1	Jacob Hansen	102	48	47.05	45	25	55.55	39	72.22	15	27.77	9	8.82	88	201.17
3	eng – 1	Dominic Barrett	120	59	49.16	63	31	49.20	43	70. 49	18	29.50	11	9.16	122	200.66
4	BEL-1	Michael Bonnevalle	126	59	46.82	69	34	49.27	46	68.65	21	31.34	11	8.73	125	200.39
5	ENG – 4	Robert Kendall	113	55	48.67	50	26	52.00	42	72.41	16	27.58	7	6.19	100	200.00
6	SWE - 3	Mikael Kanold	124	54	43.54	75	32	42.66	49	70.00	21	30.00	7	5.64	141	197.50
7	SWE-6	Johan Persson	104	53	50.96	52	23	44.23	34	66.66	17	33.33	13	12.50	86	197.50
8	NED-6	Rienk Veenstra	122	56	45.90	54	22	40.74	51	77.27	15	22.72	9	7.37	109	196.80
9	UKR - 5	Artem Shushenko	13	7	53.84	5	2	40.00	4	66.66	2	33.33	0	0.00	6	195.38
10	FRA - 2	Batiste Boyer	131	59	45.03	64	31	48.43	46	63.88	26	36.11	7	5.34	143	192.90
11	SWE -1	Mathias Daneberg	100	57	57.00	23	12	52.17	28	65.11	15	34.88	10	10.00	41	192.90
12	GER - 4	Sacha Obst	76	36	47.36	23	12	52.17	28	70.00	12	30.00	6	7.89	64	191.57
13	DEN - 5	Morten Sie	98	49	50.00	35	16	45.71	32	65.30	17	34.69	10	10.20	83	190.51
14	ISR -1	Elior Ashkenazi	121	49	40.49	55	23	41.81	50	69.44	22	30.55	2	1.65	125	190.49
15	NED-5	Dennis van Hoogstraten	62	24	38.70	27	13	48.14	25	65.78	13	34.21	4	6.45	61	190.16
16	POL-3	Piotr Leszczynski	116	54	46.55	51	25	49.01	39	62.90	23	37.09	11	9.48	135	190.08
17	ISR-4	Dor Shechter	102	45	44.11	34	18	52.94	37	64.91	20	35.08	8	7.84	91	189.11
18	SWE -5	Peter Nordenson	64	26	40.62	29	11	37.93	27	71.05	11	28.94	9	14.06	71	188.90
19	ITA-4	Marco Parapini	100	47	47.00	23	9	39.13	39	73.58	14	26.41	9	9.00	62	188.80
20	NED-1	Michael Kok	92	41	44.56	16	9	56.25	37	72.54	14	27.45	10	10.86	56	188.47
21	SWE -2	Pontus Halvarsson	73	38	52.05	28	15	53.57	19	54.28	16	45.71	7	9.58	75	188.35
22	UKR – 4	Vladimir Schabeskly	110	46	41.81	54	22	40.74	41	64.06	23	35.93	5	4.54	124	187.81
23	POL -S	Marek Przezpolewski	100	44	44.00	39	17	43.58	37	66.07	19	33.92	8	8.00	105	187.50
24	GER - 5	David Sandowski	76	29	38.15	30	14	46.66	31	65.95	16	34.04	9	11.84	81	186.71
25	ENG -5	Chris Maughan	86	33	38.37	34	16	47.05	34	64.15	19	35.84	8	9.30	98	185.11
26	DEN - 4	Lars Persson	78	37	47.43	21	10	47.61	25	60.97	16	39.02	12	15.38	57	185.00
27	FRA – 6	Maxime Vauthier	100	39	39.00	35	14	40.00	42	68.85	19	31.14	11	11.00	100	185.00
28	BEL-4	Dieter van Bael	84	35	41.66	33	15	45.45	30	61.22	19	38.77	7	8.33	90	184.52
29	RUS-6	Tigran Ter-Martirossian	116	49	42.24	49	20	40.81	42	62.68	25	37.31	12	10.34	130	184.48
30	ITA-1	José Angel Amenta	92	33	35.86	45	16	35.55	40	67.79	19	32.20	8	8.69	114	
31	RUS-2	Ivan Gameliak	106	45	42.45	29	12	41.37	42	68.85	19	31.14	8	7.54	99	184.05
32	bel - 1	Michael Coussens	104	40	38.46	26	7	26.92	46	71.87	18	28.12	9	8.65	56	184.03
33	ITA-2	Massimiliano Celli	123	52	42.27	59	23	38.98	44	61.97	27	38.02	10	8.13	159	183.82

European Youth Cup Teams 2003 - Schiedam - The Netherlands Organized by the Netherlands Bowling Federation

STATISTICS AFTER ROUND - 2 MATCH - 13

BOYS

				str	ikes	doub	le stril	kes	spares		open		splits		lost	calc.
~			frames	#	%	Poss.	#	%	#	%	#	%	#	%	pins	avg.
34	BEL-5	Gaetan van Damme	104	46	44.23	40	18	45.00	34	58.62	24	41.37	11	10.57	111	183.55
35	DEN -6	Jesper Vilhelmsen	92	35	38.04	42	16	38.09	39	68.42	18	31.57	8	8.69	133	183.36
36	ITA-3	Marco Nulvesu	67	25	37. 3 1	25	7	28.00	30	71. 42	12	28.57	7	10.44	63	183.13
37	ITA-5	Valerio Scalisi	58	24	41.37	22	10	45.45	21	61.76	13	38.23	4	6.89	70	182.75
38	NED-3	Nick Plummen	109	41	37.61	48	19	39.58	4 4	64.70	24	35.29	10	9.17	142	182.38
39	POL -5	Rafal Piwowarczyk	107	44	41.12	47	25	53.19	32	50.79	31	49.20	12	11.21	132	182.05
40	BEL-6	Nicky Verbeke	20	8	40.00	9	3	3 3. 33	7	58.33	5	41.66	1	5.00	16	182.00
41	FRA - 5	Mathieu Poncet	100	40	40.00	21	8	38.0 9	41	68.33	19	31.66	9	9.00	74	181.60
42	SWE -4	Patrik Nilsson	80	29	36.25	39	12	30.76	34	66.66	17	33.33	12	15.00	98	181.50
43	BEL-3	Jean-Chris Demeuse	104	41	39.42	41	14	34.14	40	63.49	23	36.50	12	11.53	103	181.44
-14	UKR - 6	Alexander Skoryh	105	38	36.19	34	11	32.35	44	65.67	23	34.32	10	9.52	75	181.42
45	NED-2	Martijn Magermans	82	30	36.58	37	14	37.83	33	63.46	19	36.53	9	10.97	103	181.34
-:6	ITA-6	Mario Zazzera	100	38	38.00	38	17	44.73	39	62.90	23	37.09	8	8.00	146	179.40
;7	ENG - 3	Daniel Davis	64	24	37.50	32	10	31.25	26	65.00	14	35.00	5	7.81	93	179.21
:8	ISR-3	Miki Guriel	78	23	29.48	27	10	37.03	35	63.63	20	36.36	7	8.97	73	177.82
49	GER-1	Dennis Freiboth	92	32	34.78	42	12	28.57	38	63.33	22	36.66	13	14.13	107	177.50
50	UKR-1	Pavel Bondarenko	105	37	35.23	28	13	46.42	40	58.82	28	41.17	11	10.47	98	176.38
51	DEN-2	Lars Hoeberg	48	13	27.08	23	7	30.43	22	62.85	13	37.14	5	10.41	54	176.25
52	ENG -2	Sean Croke	104	44	42.30	28	12	42.85	34	56.66	26	43.33	17	16.34	109	176.05
5 3	ISR-6	Slavik Ulanovsky	84	33	39.28	26	10	38.46	28	54.90	23	45.09	7	8.33	77	175.35
54	GER - 3	Christian Kothe	100	33	33.00	40	15	37.50	42	62.68	25	37.31	15	15.00	149	175.10
55	NED-4	Ralph Schrama	80	27	33.75	27	7	25.92	36	67.92	17	32.07	3	3.75	102	174.75
56	FRA - 4	Bastien Maffre	78	27	34.61	25	9	36.00	31	60.78	20	39.21	8	10.25	87	174.74
57	GER-2	Markus Häuser	90	32	35.55	37	14	37.83	34	58.62	24	41.37	11	12.22	129	174.55
58	WAL-5	Daniel Rogers	121	43	35.53	42	18	42.85	46	58.97	32	41.02	9	7.43	170	174.38
59	ENG - 6	Gareth Stone	58	19	32.75	16	6	37.50	24	61.53	15	38.46	9	15.51	71	172.24
60	ERA - 3	Alexandre Houcine	66	18	27.27	31	8	25.80	29	60.41	19	39.58	11	16.66	74	172.12
61	HUN - 5	Alexander Tarsoly	117	42	35.89	42	13	30.95	45	60.00	30	40.00	10	8.54	163	171.53
62	FRA-1	Jonathan Basso	72	27	37.50	24	8	33,33	26	57.77	19	42.22	10	13.88	95	171.52
63	GER +6	Enrico Strauß	108	45	41.66	25	10	40.00	32	50.79	31	49.20	17	15.74	118	169.62
64	POL -4	Grzegorz Lis	88	27	30.68	25	4	16.00	39	63.93	22	36.06	7	7.95	93	168.97
65	UKR-2	Alexander Kalika	104	35	33.65	33	12	36.36	37	53.62	32	46.37	12	11.53	154	165.96
66	UKR - 3	Alexander Rizak	104	35	33.65	37	12	32.43	37	53.62	32	46.37	10	9.61	154	165.96



STATISTICS AFTER ROUND - 2

MATCH - 13

BOYS

				strikes		double strikes			sp	ares	open		splits		lost	calc.
			frames	#	%	Poss.	#	%	#	%	#	%	#	%	pins	avg.
67	ISR-2	Aviran Efrati	72	25	34.72	24	10	41.66	23	48.93	24	51.06	6	8.33	115	164.58
68	RUS-3	Igor Kachurin	68	16	23.52	22	6	27.27	29	55.76	23	44.23	5	7.35	79	163.38
69	POL-2	Jakub Grotowski	80	23	28.75	24	4	16.66	34	59.64	23	40.35	9	11.25	107	162.87
70	HUN -6	Ákos Zöld	105	26	24.76	31	11	35.48	40	50.63	39	49.36	10	9.52	116	162.28
71	ISR-5	Liron Shilo	80	28	35.00	27	10	37.03	23	44.23	29	55.76	18	22.50	112	162.25
72	POL -1	Michal Rybicki	50	16	32.00	12	6	50.00	15	44.11	19	55.88	4	8.00	70	160.00
73	RUS -1	Robert Farakhutdinov	100	25	25.00	21	6	28.57	41	54.66	34	45.33	14	14.00	131	158.90
74	HUN - 3	András Rack	89	25	28.08	21	З	14.28	32	50.00	32	50.00	13	14.60	83	158.08
75	HUN -1	Dávid Ködmön	79	24	30.37	24	10	41.66	27	49.09	28	50.90	6	7.59	153	157.84
7 6	HUN – 4	István Soltész	107	34	31.77	30	9	30.00	33	45.20	40	54.79	8	7.47	176	154.57
77	RUS-5	Anton Shevliaglin	80	20	25.00	26	6	23.07	30	50.00	30	50.00	8	10.00	129	153.87
78	WAL-6	Lyndon Walters	96	22	22.91	14	2	14.28	37	50.00	37	50.00	8	8.33	116	151.45
79	WAL-4	Peter Morgan	92	28	30.43	19	2	10.52	29	45.31	35	54.68	9	9.78	130	150.00
80	RUS -4	Roman Petrov	68	17	25. 00	15	З	20.00	23	45.09	28	54.90	5	7.35	103	148.08
81	WAL-3	Jason Isaac	82	13	15.85	18	3	16.66	35	50.72	34	49.27	8	9.75	134	145.85
82	WAL-1	Toby Ellis	66	19	28.78	19	5	26.31	17	36.17	30	63.82	7	10.60	125	143.18
83	WAL-2	Michael Hurst	84	19	22.61	25	1	4.00	30	46.15	35	53.84	4	4.76	1 61	140.35
84	HUN - C	Lörinc Pongor	42	7	16.66	6	1	16.66	11	31.42	24	68.57	7	16.66	52	132.85



STATISTICS AFTER ROUND - 3

MATCH - 7

GIRLS

Index - A Marcela value evol 64 75 75.04 64 14 20.04 7 92.1 71 193.2 6 BCD - 2 Stande Laure 2 7 31.81 9 5 55.55 11 7.33 4 26.06 1 4.54 77 192.2 6 ND - 2 Princilla Masswinkel 62 33 40.24 31 17 7.68 13 2.65.0 13 3.57 7.0 192.2 7 EXG - 3 Notar Hershoviz 96 31 32.29 44 18 40.90 43 7.84 17 2.61 5 5.05 18 18.4<				frames	str #	ikes %	doubl Poss.	e stril #	(es %	sp #	ares %	ор #	en %	sp #	lits %	lost pins	calc. avg.
2 ENG - 2 Stephanic Cairns 94 30 0.0.42 43 16 77.20 46 82.14 10 17.85 8 8.51 105 195.1 3 GER - 6 Jamina Wagner 76 30 94.47 33 14 42.42 34 75.91 12 26.06 7 92.1 7 193.2 5 Diro - 2 Stribila Masswinkel 82 37 11.0 9 5 55.55 11 73.33 44 26.06 1 4.54 27 93.35 05 11 73.33 44 26.07 3 36.6 91.90.2 6 NCD - 2 Priscilla Masswinkel 62 33 30.2 11 47.33 44 47.0 47.0 48 47.0 48.3 48.4 49.00 41 47.2 49.00 45.1 48.4 13 75.7 7 41.17 47.00 48.3 48.4 49.02 48.3	1	NED-4	Marcella van de Pot	84	34	40.47	31	13	41.93	40	80.00	10	20.00	10	11.90	59	196.54
3 0 6K + 0 3 6K + 0 3 6K + 0 3 6K + 0 6 6K + 0 6 6K + 0 6 6K + 0 6 6K + 0 7 7 192.8 4 MED - 2 Exter van Schouwen 64 36 4285 34 12 33 3 3 3 5 7 1 2281 3 3 4 266 1 4.54 27 192.4 6 NED - 2 Priscilla Maaswinkel 62 33 40.24 31 15 48.3 35 71.42 14 26.57 3 3.65 90 190.2 7 ENG - 3 Laura Ivory 64 33 39.28 23 11 47.82 38 7.6 13 26.40 18 2000 5 55.0 188.4 1 IFA - 6 Nadége Maitre 100 39.00 43 7.43 17 14 32.55 7 8.97 68 186.4 1 IFA - 6 Nadége Maitre 10				94	38	40.42	43	16	37.20	46	82.14	10	17.85	8	8.51	106	195.10
a bbb b besther van sentowen bbb b cbb b <td>3</td> <td>GER – 6</td> <td>Janina Wagner</td> <td>76</td> <td>30</td> <td>39.47</td> <td>33</td> <td>14</td> <td>42.42</td> <td>34</td> <td>73.91</td> <td>12</td> <td>26.08</td> <td>7</td> <td>9.21</td> <td>71</td> <td>193.28</td>	3	GER – 6	Janina Wagner	76	30	39.47	33	14	42.42	34	73.91	12	26.08	7	9.21	71	193.28
b b c	4	NED-6	Esther van Schouwen	84	36	42.85	34	12	35.29	37	77.08	11	22.91	3	3.57	70	192.85
B Neural Marswinet 52 33 42.24 31 17 18 3 36 188.5 188.5 10 FRA -6 Nofar Hershkovitz 96 31 32.29 44 18 40.90 48 70.49 18 29.50 9 900 148 187.4 11 TSR -1 Mor Aviram 78 35 44.87 26 10 38.46 29 67.44 14 32.55 7 8.97 68 188.4 13 SKE - 6 Emma Nyborg 78 31 39.74 30 9 30.00 33 70.21 14 29.78 45 183.4	5	eng – 4	Alison Laurie	22	7	31.81	9	5	55.55	11	73.33	4	26.66	1	4.54	27	192.27
Filter-3 Latir Mory 64 33 39.20 20 11 41.02 63 64.00 12 20.00 5 555 85 188.4 9 138-3 Nofar Hershkovitz 96 31 32.29 44 18 40.90 48 73.44 17 26.15 5 5.5 183.4 10 FRA-6 Nadège Maitre 100 39 30.00 48 20 41.66 43 70.49 18 29.50 9 9.00 148 187.4 11 I.S.F 6 Nadège Maitre 100 39 30.00 48 20 41.66 43 70.49 18 29.50 9 9.00 148 187.4 11 I.S.F 6 Inma Nyborg 78 31 39.74 20 9 30.00 33 70.21 14 29.78 4 5.12 69 184.4 14 GER - 2 Janine Gabel 64 29	6	NED-2	Priscilla Maaswinkel	82	33	40.24	31	15	48.38	35	71.42	14	28.57	3	3.65	90	190.24
8 8 8.5 5.00 30 1 1.5 1.6 1.6 1.7 28.15 7 8 1.8 1.7 1.8 1.7 28.15 5 5 2.0 1.8 1.7 1.8 1.7 28.15 5 5.20 1.23 188.2 10 FRA - 6 Nadege Maitre 100 39 39.00 48 20 41.66 48 73.84 17 28.15 5 5.20 1.23 188.2 11 ISR - 6 Nadege Maitre 100 39 39.00 48 20 41.66 29 67.44 14 32.25 7 8.97 68 186.4 13 SWE - 6 Emma Nyborg 78 31 39.74 30 9 30.00 33 70.21 14 29.78 4 5.12 69 184.1 14 GER - 2 Janine Gabel 84 29 34.52 11 1 9.00 35 67.30 17 32.69 7 8.86 96 181.4 15 <td>7</td> <td>ENG – 3</td> <td>Laura ivory</td> <td>84</td> <td>33</td> <td>39.28</td> <td>23</td> <td>11</td> <td>47.82</td> <td>38</td> <td>74.50</td> <td>13</td> <td>25.49</td> <td>7</td> <td>8.33</td> <td>68</td> <td>189.52</td>	7	ENG – 3	Laura ivory	84	33	39.28	23	11	47.82	38	74.50	13	25.49	7	8.33	68	189.52
913.1.2.1.3Notal mersinkoutz909192.2.3441090.04100100100100100100100100100111581Mor Aviram783544.67261038.462967.441442.25578.9766186.412SME - 6Emma Nyborg783139.7430930.003370.211429.77451.269184.313SME - 6Emma Nyborg783139.7430930.003370.211429.77451.269184.314GER - 2Janine Gabel642934.521119.094581.811016.1876.3346183.415DEN - 4Penille Nielsen802835.0017741.173669.231630.761113.7549182.41660 EN - 2Camila Bruhn792734.17291241.373567.301735.181112.5016181.417GER - 5Chantal Wagner361541.6612866.661047.611152.38255.543179.419ENG - 6Holly Towersey763242.10281139.2445.4533.9468179.41	8	SWE -5	Pernilla Magnusson	90	30	33.33	33	11	33.33	48	80.00	12	20.00	5	5.55	85	189.44
101013.71013.630.330.401010.610.610.7 <td>9</td> <td>ISR-3</td> <td>Nofar Hershkovitz</td> <td>96</td> <td>31</td> <td>32.29</td> <td>44</td> <td>18</td> <td>40.90</td> <td>48</td> <td>73.84</td> <td>17</td> <td>26.15</td> <td>5</td> <td>5.20</td> <td>123</td> <td>188.22</td>	9	ISR-3	Nofar Hershkovitz	96	31	32.29	44	18	40.90	48	73.84	17	26.15	5	5.20	123	188.22
11 ISR 1No SS4.01.00.00.01.01.00.00.01.00.0<	10	FRA - 6	Nadège Maitre	100	39	39.00	48	20	41.66	43	70.49	18	29.50	9	9.00	148	187.20
12 SAE 1 Nine Jack SI	11	ISR-1	Mor Aviram	78	35	44.87	26	10	38.46	29	67.44	14	32.55	7	8.97	66	186.41
13 5N2-5 Emma Myborg 16 61 <td>12</td> <td>SWE -1</td> <td>Nina Flack</td> <td>91</td> <td>34</td> <td>37.36</td> <td>32</td> <td>11</td> <td>34.37</td> <td>41</td> <td>71.92</td> <td>16</td> <td>28.07</td> <td>11</td> <td>12.08</td> <td>88</td> <td>184.83</td>	12	SWE -1	Nina Flack	91	34	37. 3 6	32	11	34.37	41	71.92	16	28.07	11	12.08	88	184.83
14 GR - Jamie Gaber 64 25 64.02 11 1 64.01 10 64.01 11 13.75 49 182.44 15 DEN -4 Penille Nielsen 80 28 35.00 17 7 41.17 36 69.23 16 30.76 11 13.75 49 182.44 16 DEN -2 Camilla Bruhn 79 27 34.17 29 12 41.37 35 67.30 17 32.69 7 8.86 96 181.41 17 GER -3 Birgit Pöppler 88 34 38.63 40 16 40.00 35 64.81 19 35.18 11 12.50 136 181.41 18 GER -5 Chantal Wagner 36 15 41.66 12 8 66.66 10 47.61 11 52.38 2 5.55 43 179.3 20 ISR -4 Libi Raskin 74 27 36.48 29 10 34.48 29 61.70 18 38.29 5	13	SWE -6	Emma Nyborg	78	31	39.74	30	9	30.00	33	70.21	14	29.78	4	5.12	69	184.74
15 Derive A permite Nersen 03 2.0 0.0.0 11 1.1 <th1.1< th=""> <th1.1< th=""> 1.1<td>14</td><td>GER -2</td><td>Janine Gabel</td><td>84</td><td>29</td><td>34.52</td><td>11</td><td>1</td><td>9.09</td><td>45</td><td>81.81</td><td>10</td><td>18.18</td><td>7</td><td>8.33</td><td>46</td><td>183.80</td></th1.1<></th1.1<>	14	GER -2	Janine Gabel	84	29	34.52	11	1	9.09	45	81.81	10	18.18	7	8.33	46	183.80
16 DER -2 Carmina Brain 73 21 34.11 25 12 11.01 12 11.01 12 11.01 12 11.01	15	DEN -4	Penille Nielsen	80	28	35.00	17	7	41.17	36	69.23	16	30.76	11	13.75	49	182.62
17 GR - 3 Bright Poppler 36 64 64.83 16 16.8 16.8 16.8 17.6 11.1 52.38 2 5.55 43 179.1 18 GER - 5 Chantal Wagner 36 15 41.66 12 8 66.66 10 47.61 11 52.38 2 5.55 43 179.1 19 ENG - 6 Holly Towersey 76 32 42.10 28 11 39.28 24 54.54 20 45.45 3 3.94 68 179.2 20 ISR - 4 Libi Raskin 74 27 36.48 29 10 34.48 29 61.70 18 38.29 5 6.75 74 179.2 21 SWE - 3 Carin Johansson 42 16 38.09 17 5 29.41 17 65.38 9 34.61 6 14.28 48 179.1 22 FRA - 1 Lucie Barois 60 21 35.00 16 5 31.25 27 69.23 12 <td>16</td> <td>DEN-2</td> <td>Camilla Bruhn</td> <td>79</td> <td>27</td> <td>34.17</td> <td>29</td> <td>12</td> <td>41.37</td> <td>35</td> <td>67.30</td> <td>17</td> <td>32.69</td> <td>7</td> <td>8.86</td> <td>96</td> <td>181.51</td>	16	DEN-2	Camilla Bruhn	79	27	34.17	29	12	41.37	35	67.30	17	32.69	7	8.86	96	181.51
18 GER - 5 Chantal Wagner 30 10 11.00 11 30 11 39.28 24 54.54 20 45.45 3 3.94 68 179.2 19 ENG - 6 Holly Towersey 76 32 42.10 28 11 39.28 24 54.54 20 45.45 3 3.94 68 179.2 20 ISR - 4 Libi Raskin 74 27 36.48 29 10 34.48 29 61.70 18 38.29 5 6.75 74 179.2 21 SWE - 3 Carin Johansson 42 16 38.09 17 5 29.41 17 65.38 9 34.61 6 14.28 48 179.2 22 FRA -1 Lucie Barois 60 21 35.00 16 5 31.25 27 69.23 12 30.76 7 11.66 58 178.4 23 BEL - 5 Sabrina Louis 30 11 36.66 11 4 36.36 12 63.15	17	GER - 3	Birgit Pöppler	88	34	38.63	40	16	40.00	35	64.81	19	35.18	11	12.50	136	181.13
19 Edds 16 Holly flowersey 76 32 Edds 7 16 17 Edds 7 17 Edds 7 18 38.29 5 6.75 74 179.2 20 ISR - 4 Libi Raskin 74 27 36.48 29 10 34.48 29 61.70 18 38.29 5 6.75 74 179.2 21 SWE -3 Carin Johansson 42 16 38.09 17 5 29.41 17 65.38 9 34.61 6 14.28 48 179.0 22 FRA -1 Lucie Barois 60 21 35.00 16 5 31.25 27 69.23 12 30.76 7 11.66 58 178.4 23 BEL -5 Sabrina Louis 30 11 36.66 11 4 36.36 12 63.15 7 36.84 2 6.66 35 178.4 24 NED -1 Wendy Kok 66 21 31.81 15 3 20.00 33 73.33 12 <	18	GER-5	Chantal Wagner	36	15	41.66	12	8	66.66	10	47.61	11	52.38	2	5.55		179.72
20 13R 4 2 16 36.0 20 10 61.10 11 61.10 11 61.10 11 1	19	ENG - 6	Holly Towersey	76	32	42.10	28	11	39.28	24	54.54	20	45.45	3	3.94	68	179.21
21 SRE - 3 Cann Johansson 42 10 S0.05 11 0 20.11 11 Color 0 0.011 12 0.011 11 0 0 0.011 11 0 0 0.011 11 0 <td>20</td> <td>ISR-4</td> <td>Libi Raskin</td> <td>74</td> <td>27</td> <td>36.48</td> <td>29</td> <td>10</td> <td>34.48</td> <td>29</td> <td>61.70</td> <td>18</td> <td>38.29</td> <td>5</td> <td>6.75</td> <td>74</td> <td>179.18</td>	20	ISR-4	Libi Raskin	74	27	36.48	29	10	34.48	29	61.70	18	38.29	5	6.75	74	179.18
22 FRA F1 Lucle Barois 60 21 5.0.0 10 6 61.20 11 60.12 11 60.12 11 60.12 11 60.12 11 60.12 11 60.12 11 60.12 11 60.12 61.12 61.15 7 36.84 2 6.66 35 178.3 24 NED -1 Wendy Kok 66 21 31.81 15 3 20.00 33 73.33 12 26.66 3 4.54 53 178.3 25 BEL -2 Jeffy Boudaer 89 33 37.07 36 14 38.88 33 58.92 23 41.07 10 11.23 107 177.4 26 BEL -6 Michelle van de Craen 87 30 34.48 31 10 32.25 38 66.66 19 33.33 5 5.74 107 177.4 27 GER -1 Jennifer Day 68 22 32.35 26 7 26.92 30 65.21 16 34.78 9	21	SWE -3	Carin Johansson	42	16	38.09	17	5	29.41	17	65.38	9	34.61	6	14.28	48	179.04
23 BEL - 3 Sabrina Louis 60 11 30.00 11 60.00 11 11 60.00 11 10 11.23 107 177.4 25 BEL - 2 Jeffy Boudaer 89 33 37.07 36 14 38.88 33 58.92 23 41.07 10 11.23 107 177.4 26 BEL - 6 Michelle van de Craen 87 30 34.48 31 10 32.25 38 66.66 19 33.33 5 5.74 107 177.4 27 GER - 1 Jennifer Day 68 22 32.35 26 7 26.92 30 65.21 <td>22</td> <td>FRA-1</td> <td>Lucie Barois</td> <td>60</td> <td>21</td> <td>35.00</td> <td>16</td> <td>5</td> <td>31.25</td> <td>27</td> <td>69.23</td> <td>12</td> <td>30.76</td> <td></td> <td></td> <td></td> <td>178.66</td>	22	FRA-1	Lucie Barois	60	21	35.00	16	5	31.25	27	69.23	12	30.76				178.66
24 NED -1 Wendy Kok 60 21 51.51 10 10 10 10 11.23 107 177.4 25 BEL -2 Jeffy Boudaer 89 33 37.07 36 14 38.88 33 58.92 23 41.07 10 11.23 107 177.4 26 BEL -6 Michelle van de Craen 87 30 34.48 31 10 32.25 38 66.66 19 33.33 5 5.74 107 177.4 27 GER -1 Jennifer Day 68 22 32.35 26 7 26.92 30 65.21 16 34.78 9 13.23 64 177.4 28 DEN -1 Mie Agerbo 94 38 40.42 32 11 34.37 37 66.07 19 33.92 6 6.38 135 177.4 29 DEN -3 Lena N. Madsen 80 27 33.75 26 6 23.07 36 67.92 17 32.07 14 17.50 73	23	BEL - 5	Sabrina Louis	30	11	36.66	11	4	36.36	12	63.15	7	36.84		-		
25 BEL - 2 Jenny Boudaer 63 63 64 11 64 11 64 11 64 11 64 11 64 11 64 11 64 11 64 11 64 11 64 11 64 11 64 11 64 11 64 11 64 11 64 11 64 11 64 11 7	24	NED-1	Wendy Kok	66	21	31.81	15	3	20.00	33	73.33	12		-			178.33
26 BELL - 6 Michelle Value Gradit 67 66 61	25	BEL-2	Jeffy Boudaer	89	33	37.07	36	14	38.88	33	58.92	23					177.86
27 GER -1 Selfweit Bay GG 22 GER -1 GER -1 Selfweit Bay GG GG GER -1 GER -1 Selfweit Bay GG GER -1 GER -1 GER -1 Selfweit Bay GG GER -1 GER -1<	26	BEL - 6	Michelle van de Craen	87	30	34.48	31	10	32.25	38	66.66	19		5			
26 DEN -1 Mie Agerbo 34 63 R. R. 61 R. R. 73 17 32.07 14 17.50 73 177. 30 FRA - 4 Isabelle Derynck 72 24 33.33 22 7 31.81 30 62.50 18 37.50 11 15.27 57 176. 31 NED - 3 Nicole Sanders 42 12 28.57 18 5 27.77 20 66.66 10 33.33 3 7.14 48 176. 32 FRA - 2 Florie Biguet 76 27 35.52 24 9 37.50 28 57.14 21 42.85 14 18.42 62 176. 32 FRA - 2 Florie Biguet 76 27 35.52 24 9 37.50 28 57.14 21 42.85 14 18.42 62 176. 32 FRA - 2 Florie Biguet 76 27 35.52 <td>27</td> <td>GER-1</td> <td>Jennifer Day</td> <td>68</td> <td>22</td> <td>32.35</td> <td>26</td> <td>7</td> <td>26.92</td> <td>30</td> <td>65.21</td> <td>16</td> <td></td> <td></td> <td></td> <td></td> <td></td>	27	GER-1	Jennifer Day	68	22	32.35	26	7	26.92	30	65.21	16					
29 DEN = 3 Lena N. Madsen 60 27 50.10 20 6 200 100 100 110 15.27 57 176. 30 FRA = 4 Isabelle Derynck 72 24 33.33 22 7 31.81 30 62.50 18 37.50 11 15.27 57 176. 31 NED = 3 Nicole Sanders 42 12 28.57 18 5 27.77 20 66.66 10 33.33 3 7.14 48 176. 32 FRA = 2 Florie Biguet 76 27 35.52 24 9 37.50 28 57.14 21 42.85 14 18.42 62 176. 32 FRA = 2 Florie Biguet 76 27 35.52 24 9 37.50 28 57.14 21 42.85 14 18.42 62 176.	28	DEN -1	Mie Agerbo	94	38	40.42	32	11	34.37			19					
30 FRA - 4 Isabelle berylick 72 24 30.05 22 7 61.01 60 61.01 10 10.01 10.01 10 10.01 10 10.01 10.01 10.01 10.01	29	DEN -3	Lena N. Madsen	80	2 7	33.75	26	6	23.07	36		17					
31 M2D = 3 Nicole Saluers 42 12 20.07 10 0 21.17 20 60.05 10 61.05 32 FRA = 2 Florie Biguet 76 27 35.52 24 9 37.50 28 57.14 21 42.85 14 18.42 62 176 31 FRA = 2 Florie Biguet 76 27 35.52 24 9 37.50 28 57.14 21 42.85 14 18.42 62 176	30	FRA - 4	Isabelle Derynck	72	24	33.33	22	7	31.81	30	62.50	18					
32 FRA-2 FIOTIE Biguet 70 27 30.02 24 0 01.00 20 00.00 43.47 8 10.25 113 175	31	NED-3	Nicole Sanders	42	12	28.57	18	5	27.77	20	66.66	10					
33 NED -8 Ghislaine van der Tol 78 32 41.02 31 12 38.70 26 56.52 20 43.47 8 10.25 113 175.	32	FRA – 2	Florie Biguet	76	27	35.52	24	9	37.50	28	57.14	21					
	33	NED - 8	Ghislaine van der Tol	78	32	41.02	31	12	38.70	26	56.52	20	43.47	8	10.25	113	175.25

European Youth Cup Teams 2003 - Schiedam - The Netherlands Organized by the Netherlands Bowling Federation

STATISTICS AFTER ROUND - 3 MATCH - 7 GIRLS

				str	ikes	double strikes		kes	sp	ares	၀	pen	splits		lost	calc.
			frames	#	%	Poss.	#	%	#	%	#	%	#	%	pins	avg.
34	SWE - 2	Martina Håkansson	84	32	38.09	26	12	46.15	29	55.76	23	44.23	10	11.90	99	175.11
.5	BEL-3	Katrien Goossens	84	19	22.61	13	2	15.38	49	75.38	16	24.61	10	11.90	71	174.88
36	SWE -4	Therese Larsson	48	18	37.50	18	5	27.77	18	60.00	12	40.00	2	4.16	51	174.79
37	eng -5	Jemma Smith	83	34	40.96	37	16	43.24	23	46.93	26	53.06	12	14.45	114	174.21
38	DEN -6	Susanne Petersen	50	13	26.00	17	4	23.52	25	67.56	12	32.43	4	8.00	51	173.80
39	GER-4	Cindy Sommer	87	28	32.18	30	11	36.66	34	57.62	25	42.37	13	14.94	101	172.29
6	ISR-2	Rotem Cohen	72	21	29.16	28	10	35.71	30	58.82	21	41.17	8	11.11	98	171.11
41	ISR-6	Tali Yitzak	56	18	32.14	9	0	0.00	26	68.42	12	31.57	9	16.07	48	170.00
42	BEL-4	Kirsten Horemans	87	28	32.18	25	9	36.00	35	59.32	24	40.67	11	12.64	116	169.42
43	ENG-1	Jo Alisebrook	72	25	34.72	25	7	28.00	25	53.19	22	46.80	8	11.11	83	167.63
44	BEL-1	Florence Abras	54	17	31.48	19	5	26.31	20	54.05	17	45.94	11	20.37	73	164.25
45	DEN + 5	Karen Pedersen	52	12	23.07	16	6	37.50	22	55.00	18	45.00	11	21.15	76	162.30
-16	FRA – 3	Elise Bretteville	64	21	32.81	21	3	14.28	23	53.48	20	46.51	6	9.37	76	161.56
17	Fra - 5	Gaëlle Laplanche	64	18	28.12	16	2	12.50	25	54.34	21	45.65	7	10.93	82	157.50
; 8	ISR-5	Tana Vilner	56	18	32.14	10	2	20.00	17	44.73	21	55.26	9	16.07	59	155.53

EXPLANATION CALCULATED AVERAGE

Based on the bowled frames track will be kept of the individual results of all players.

In contrary with normal play the individual bowled scores of the players will also be based on their score in relation to the score of the previous player.

The following items will be counted in which A = B + C + D:

A = # frames

B = # strikes

C = # spares

D = # open frames

E = # double strikes

F = # lost pins (see explanation)

The average of player is calculated as follows:

Ø = 200 + (X / Y) X = {(E - D) x 10} - F Y = A / 10

This is a pretty accurate way to have an individual result of a player during Baker Format.

EXPLANATION LOST PINS

A factor that has also be considered is the lost pins after a spare or double strike. In case of a 7 count followed by a spare:

7 / after a spare gives 3 for lost pins (1 frame and 1 spare is recorded)

7 / after a strike gives 0 for lost pins (1 frame and 1 spare is recorded)

7 / after a double strike gives 3 for lost pins (1 frame and 1 spare is recorded)

7 / after a open gives 0 for lost pins (1 frame and 1 spare is recorded)

In case of a 7 count followed by an 1 count:

7 1 after a spare gives 5 for lost pins (1 frame and 1 open is recorded)

7 1 after a double strike gives 7 for lost pins (1 frame and 1 open is recorded)

7 1 after a strike gives 4 for lost pins (1 frame and 1 open is recorded)

7 1 after an open gives 2 for lost pins (1 frame and 1 open is recorded)

In case of a strike:

X after a spare gives 0 for lost pins (1 frame and 1 strike is recorded)

X after a strike gives 0 for lost pins (1 frame, 1 strike and 1 double strike is recorded)

X after an open gives 0 for lost pins (1 frame and 1 strike is recorded)

For the player in the 10th frame the following possibilities can occur: In case of a spare and an 8 count:

8 / 8 after a spare gives 4 for lost pins (1 frame and 1 spare is recorded
8 / 8 after a strike gives 2 for lost pins (1 frame and 1 spare is recorded)
8 / 8 after a double strike gives 4 for lost pins (1 frame and 1 spare is recorded)
8 / 8 after an open gives 2 for lost pins (1 frame and 1 spare is recorded)
In case of a strike and an open frame:

X 7 2 after a spare gives 1 for lost pins (1 frame and 1 strike is recorded)
X 7 2 after a strike gives 4 for lost pins (1 frame, 1 strike and 1 double strike is recorded)
X 7 2 after an open gives 1 for lost pins (1 frame and 1 strike is recorded)

In case of a strike and a spare:

X 8 / after a spare gives 0 for lost pins (1 frame and 1 strike is recorded)

X 8 / after a strike gives 2 for lost pins (1 frame, 1 strike and 1 double strike is recorded)

X 8 / after an open gives 0 for lost pins (1 frame and 1 strike is recorded)

In case of a double strike and a 9 count:

X X 9 after a spare gives 1 for lost pins (2 frames, 2 strikes and 1 double strike are recorded) X X 9 after a strike gives 1 for lost pins (2 frames, 2 strikes and 2 double strikes are recorded) X X 9 after an open gives 1 for lost pins (2 frames, 2 strikes and 1 double strike are recorded) In case of a triple strike:

X X X after a spare gives 0 for lost pins (2 frames, 2 strikes and 1 double strike are recorded) X X X after a strike gives 0 for lost pins (2 frames, 2 strikes and 2 double strikes are recorded) X X X after an open gives 0 for lost pins (2 frames, 2 strikes and 1 double strike are recorded) In case of an open frame:

Open frame is calculated as in other frames (1 frame and 1 open + lost pins)

© Copyright by Chris Mijnsbergen